




MOUNT THE NOSE LANDING GEAR WITH 3 X 10 MM ROUND SOCKET HEAD SCREWS AND LOCK NUTS.




MOUNT THE MAIN LANDING GEAR WITH 2.6 X 12 MM FLAT HEAD TAPPING SCREW.














LANDING GEAR PUSH ROD LINKAGE UNDER PLYWOOD PLATFORM




GLUE VELCO TAPE AS SHOWN



INSERT AND GLUE H. STAB. AS SHOWN



FASTEN PLATFORM BY 3x12 TAPPING SCREW WITH WASHER AT FRONT



FASTEN PLATFORM BY 3x12 SOCKET HEAD SCREWS WITH WASHER AT REAR







CUT TAIL GEAR BOX AS SHOWN







FASTEN MECHANISM BY 3x12 SOCKET HEAD SCREWS WITH WASHER IN FRONT



FASTEN MECHANISM BY 3x12 SOCKET HEAD SCREWS WITH LOCK NUTUNDER PLYWOOD PLATFORM IN REAR





ONE SIDE OF WINDSHIELD IS REMOVEABLE FOR BATTERY REPLACEMENT. IT IS FASTENED BY 4 PC. OF 3 x 6 TAPPING SCREWS WITH 10x10x1.5 PLYWOOD.